

		Nor	-Rated		
Target Price (12	2M, VND)		NA		
Share Price (04,	/02/18, VND)		21,000		
Expected Retur	'n		NA		
OP (18F, VNDbn))		NA		
Consensus OP (18F, VNDbn)		NA		
EPS Growth (18F	, %)		NA		
Market EPS Gro			15.0		
P/E (18F, x)			NA		
Market P/E (18F,	x)		21.2		
VN INDEX		1,171.73			
Market Cap (VNDbn)			7,436		
Shares Outstanding (mn)			353		
Free Float (%)			51.2		
Foreign Ownership (%)			4.2		
Beta (12M)			NA		
52-Week Low			15,200		
52-Week High			25,600		
(%)	1M	3M	12M		
Absolute	-8.8	-3.9	19.7		
Relative	-15.0	-24.9	-43.2		
(%) 155	TCH VI	-	Mar		
135		A	у W К. А.		
115 M	den	~~~~~~~~~~~~~~~~~~~~~~~~~~~~~~~~~~~~~~	~m//w		

75 Mar-17 Jun-17 Sep-17 Dec-17 Mar-1 Mirae Asset Daewoo Co., Ltd.

Jun

[Small & Mid-Caps / Real estate]

Tri Dinh +84-28-3911-0636 tri.dinh@miraeasset.com

95

Hoang Huy Investment Financial Services JSC (тсн vn)

New impetus from property business

We visited listed companies in Hanoi during the week of 19 to 23 March. Our site visit supplied us in-depth understanding about these companies' strategy and outlook for 2018. We also visited Hoang Huy Investment Financial Services JSC or Hoang Huy IFS (TCH VN), which attracts much attention during first months of 2018 with a series of decision of its new property development project in Hai Phong city.

Hai Phong city - A rising star in Northern of Vietnam

Hai Phong city is used to be known as an old city in North East of Vietnam with stable economy activity during 2010-15. However, over the last two year Hai Phong city has turned to be a rising star in economy growth of Northern Vietnam. Such an impressive growth of Hai Phong city was mainly attributable to: 1) development policy of government to upgrade Hai Phong to become the third special-class city of Vietnam in 2030-50; 2) new infrastructure projects to link Hai Phong city to other important economy zones; and 3) stronger FDI inflows from S. Korea and Japan due to the recent development of sea port system and industrial parks in Hai Phong City. Thanks to the recent development, the property market of Hai Phong city has become more active with higher demand for high quality projects.

Hoang Huy IFS - Turnover a new leaf

Hoang Huy IFS is used be known as a truck dealer with its affiliated companies, Hoang Huy Services JSC (HHS VN, Non-Rated). Hoang Huy IFS is importing American International truck under the brand "Hoang Huy International" to distribute new/used trucks in Vietnam. However, the management of Hoang Huy has managed to catch a big wave of Hai Phong property market.

Hoang Huy IFS has strong relationship with Hai Phong authority to take part in some Build-Transfer (BT) projects of renovate Hai Phong old apartments with total capital of VND1.9tr in 2017. On return, Hoang Huy IFS received eight compensation position lands with the amount of over 101 hectares to develop their own project. Thus, Hoang Huy IFS has been moving gradually to develop real estate as a driving force to create momentum in the coming years.

Trading at premium but not fully reflects the bearing fruit of BT activity

Hoang Huy IFS shares are being trading at VND20,800 by end of 27th March 2018, which is translated into 2017 trailing P/B of 1.71x. The company current multiples are considered higher than P/B figure of both of truck distribution and property development sectors. However, we think that the recent multiples has not fully reflect the company prospect from 2018, due to: 1) significantly changing in the company's revenue mix with strong shifting from car distribution to real estate; and 2) potential higher margins from property projects.

<u> </u>						
Dividend Yield (%)	-	-	-	NA	NA	NA
P/B (x)	-	-	1.3	NA	NA	NA
P/E (x)	NA	NA	11.1	NA	NA	NA
ROE (%)	52.8	14.5	16.6	NA	NA	NA
EPS (VND)	3,606	1,352	1,516	NA	NA	NA
NP (VNDbn)	223	182	501	NA	NA	NA
Gross Margin (%)	27.7	21.5	27.4	26.9	31.2	34.0
Gross profit (VNDbn)	315	247	393	470	780	1,021
Revenue (VNDbn)	1,140	1,145	1,437	1,749	2,499	4,199
FY (Mar.)	12/14	12/15	03/16	03/17E	03/18E	03/19E

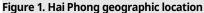
Source: Company data forecast

Hai Phong city - A rising star in Northern of Vietnam

Hai Phong city is a major industrial city and the second largest city in the northern part of Vietnam. Hai Phong is also the center of technology, economy, culture, medicine, education, science and trade in the northern coast of Vietnam. Furthermore, it is the third largest city in Vietnam.

1. Great geography location for new

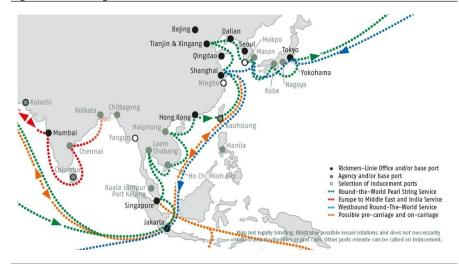
Hai Phong is a coastal city located at the mouth of the Cam River (Forbidden River), in Vietnam's North Eastern coastal area, 120 km east of Hanoi. It borders Quang Ninh Province to the north, Hai Dương Province to the west, Thai Binh Province to the south, and the Gulf of Tonkin to the east. Bach Long Vi Island, Cat Ba Island and the Long Chau islands, located in the Gulf, are also administered as part of the city. With such a strategic geography, Hai Phong city is suitable to develop its economy growth driver including seaports, industrial parks (IPs), and tourism.





Source: Company data, Mirae Asset Daewoo Research

Figure 2. Hai Phong in Intra – Asia maritime routes



Source: Company data, Mirae Asset Daewoo Research

2. Strong support from Vietnam government in development

Hai Phong city has competitive advantage as the gateway to the sea for the northern region and develop into a major economic center, a city of innovation, and a growth pillar of the country. the government has plans to establish an international logistics gateway, dubbed the Hai Phong International Gateway Port. The port's intended role is to act as a maritime economic center for Southeast Asia with hopes of making Hai Phong a leading actor in Vietnam's economy.

Road system improvement: the government has implemented several projects to

improve road and highway conditions, in order to facilitate the production and distribution of goods, both domestically and internationally.

- Future infrastructure plans involve the creation of a fast connection between Hai Phong and Ha Long City, named the Ha Long – Hai Phong Expressway, this connection will open in 2016 at a date still to be decided. In the near future, in order to improve inland transportation to China, this new expressway will also be extended to Mong Cai Border gate, according to the government.
- Seaport expansion: The Vietnamese government recently invested USD1.0bn in the development of Lach Huyen Deep Sea Port (Hai Phong International Gateway Port), which will be completed by 2020.
- Airport upgrading: By 2025, Hai Phong's Cat Bi International Airport will be able to accommodate 8 million passengers and 250,000 tonnes of cargo per year, thanks to continued government support.

Table 1. Completed infrastructure projects in Hai Phong

Project	Location
Hanoi – Hai Phong Expressway	The road consists of a 105 km expressway linking Hanoi and Hai Phong City, which reduces travel time to 1.5 from 2.5 hours.
Tam Bac Overpass	Inaugurated on 4th July 2017, which locates in city center and shortens travel time between Tran Nguyen Han Street and Chuong Duong Street.
Tan Vu – Lach Huyen Bridge 1	Tan Vu – Lach Huyen Bridge 1, the longest over the sea bridge in Vietnam, which was inaugurated on 2nd September, 2017. The bridge connects Hai Phong to Cat Hai Island, which shortens travel time to 5 minutes from hours as before. The Bridge also opens tourism opportunity for Cat Ba Island.
Nguyen Binh Khiem Overpass	Inaugurated on the 4th December 2017, this bridge takes an important role in the circulation of goods through Hai Phong port; reduce transporting time and costs while reduce traffic jams in the city and port area.
Han Bridge and Dang Bridge Project	The project has been done in the end of 2017; these bridges connect two districts Vinh Bao and Tien Lang; at the same time they connect Thai Binh, Nam Dinh coastal area with Hai Phong City.

Source: Company data, Mirae Asset Daewoo Research

Table 2. Upcoming important projects in Hai Phong

Project	Location
Vu Yen 1 Project	The project includes golf course and resort, which is expected to enhance tourism activity in Hai Phong City. This project is also expected to complete and be ready to use before 30th April, 2018.
Tan Vu – Lach Huyen Bridge 2	Expect to complete by May, 2018. The primary objective of this project is being a back-up solution in traffic control, or any unexpected accidences of Tan Vu – Lach Huyen Bridge 1 when the Hai Phong International Port is operated.
Lach Huyen Port	This project is to deal with emerging demand of loading and unloading of sea transport in Hai Phong City and surrounding area. Lach Huyen Port is expected to attract both domestic and international trans-shipment.
Improve, upgrade the road from Lang Am bridge to Nhan Muc bridge	This project is now behind the schedule. The local government attempts to accelerate the process to be able to complete as planned
Coastal road	This is a part of the national road along the coastal with the total length of more than 500km from Quang Ninh to Thanh Hoa; through 6 cities and provinces. The project is expected to complete in 2019.

Source: Company data, Mirae Asset Daewoo Research

3. Fastest growth city in Vietnam to push property market

According to a report presented by the city People's Committee, in 2017, the city set a gross regional domestic product (GRDP) growth rate of 14.01%, the highest level since 1994 and 2 times higher than the national average. The industrial production index (IIP) increased by 21.6%, while export revenue rose by 22.2%, and the volume of goods handled through Hai Phong port reached 92 million tonnes last year.

In 2016, LG Display Group, a subsidiary of South Korea's LG Electronics, pledged 1.5 billion USD to establish a screen factory in Hai Phong. This investment directly boosted the FDI of Hai Phong in 2016. In 2017, FDI to Hai Phong decreased resulting from: 1) decrease in overall FDI due to the US withdrawal from TPP; 2) high-base effect of 2016; 3) land fund scarcity in the central, economic area lessens the attractiveness to "big players"; and 4) slow, tardy administrative procedure for land clearing and compensation hesitating investors of smaller-scale projects.

Despite slowdown in FDI inflow, Hai Phong City exhibited impressive growth, which is mainly attributable to: 1) exporting turnover reached over USD6.3bn in 2017, up +22.18% YoY; 2) social investment reached VND67.8tr, up +20.34% YoY; 3) good port development thanks to the port throughput reached over 92mn tons, an increase of 16.67% YoY; and 4) beneficiary from strong FDI in 2016.

Year	FDI to Hai Phong	FDI to Vietnam	% YoY of Hai Phong	% Weight of country
2012	1.2	13.0	0.0	9.0
2013	2.6	22.4	124.0	11.7
2014	1.1	20.2	-57.0	5.5
2015	0.9	24.1	-19.0	3.7
2016	3.0	24.4	231.0	12.3
2017	0.9	35.9	-70.0	2.5

Table 3. FDI inflows into Hai Phong

Source: Company data, Mirae Asset Daewoo Research

Trading in Hai Phong is developing strongly thanks to the development of infrastructure, including: 1) Ha Noi - Hai Phong - Quang Ninh expressway; 2) Lach Huyen Port (Hai Phong), the largest port planning facility in the country, is expected to be completed in 2019 as well as the gradual completion of the port complex in the Cam River.

Thanks to the strong growth of Hai Phong city economy and developing infrastructure, the real estate market in this city has been warming up significantly over the past 2 years.

Turnover a new leaf

Hoang Huy IFS is used be known as a truck dealer with its subsidiary, Hoang Huy Services JSC (HHS VN, Non-Rated). Hoang Huy IFS is importing American International truck under the brand "Hoang Huy International" to distribute new/used trucks in Vietnam. However, the management of Hoang Huy has managed to catch a big wave of Hai Phong property market gradually and silently.

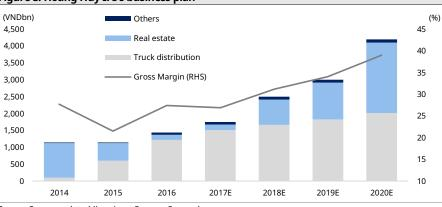
Hoang Huy IFS has strong relationship with Hai Phong authority to take part in some Build-Transfer (BT) projects of renovating Hai Phong old apartments with total capital of VND1.9tr in 2017. On return, Hoang Huy IFS received 8 compensation lands with the amount of over 101 hectares to develop their own project. Thus, Hoang Huy IFS has been moving gradually to develop real estate as a driving force to create momentum in the coming years. Moreover, as the first investor in BT project of Hai Phong city, Hoang Huy IFS is able to choose land with prime location.

Table 4. Hoang Huy IFS's BT projects in Hai Phong

Project	Details	Compensation land
Renovation of U1, U2, and U3 Le Loi Apartments	- Area: 3,954sqm - Investment: VND113bn - Period: 2017-18	- Area: 29,758 sqm - Estimating value: VND179.5bn - Location: Cau Rao 2 – Nguyen Van Linh Urban Area
Renovation of HH3 and HH4 Dong Quoc Binh	- Investment: VND1668.4bn - Period: 2018-19	- Area: 981,251.4 sqm - Estimating value: VND1,733.5bn - Location: scattering in Hai Phong City

Source: Company data, Mirae Asset Daewoo Research

Figure 3. Hoang Huy IFS's business plan



Source: Company data, Mirae Asset Daewoo Research

Driving on the new tide

Due to the fact that Hai Phong city is lacking of well-known developers to invest, most of players are quite small. Thus, Hoang Huy IFS is one of the leader step into the market with VinGroup (VIC VN). However, we think that Hoang Huy IFS will not be the direct competitor with VinGroup, which is focusing in apartment in complex model. Meanwhile, main market segment Hoang Huy IFS includes land, townhouses, and villas. We think that the company is moving in the right track for Hai Phong market, due to: 1) target clients are Hai Phong and neighboring residential, who has strong appetite to land, townhouses, and villas; and 2) these product has relatively shorter investment period, which would bring lower cash conversion period.

Thanks to the first comer to Hai Phong property as well as BT market, Hoang Huy IFS has strong competitive advantage of prime location against other players. The projects of Hoang Huy are within 7.5 kilometers from CBD of Hai Phong City (Hai Phong Opera House). Moreover, one of the key project of Hoang Huy IFS (North Cam River) is locating in the New Administration Area of Hai Phong City.

Project	Details	Location
Hoang Huy Riverside (Cam River)	- Land area: 51,416sqm - Product type: Townhouse, villa - Number of units: 350	- 1 & 8 Chi Lang, Thuong Ly, Hong Bang District, Hai Phong - Distant from CBD: 3.3km
Hoang Huy Mall	- Land area: 26,309sqm - Product type: Shopping mall	- Plot CH12 & CH13, Cao Rao 2 (commercial services) - Distant from CBD: 5.5km
Ho Sen - Cau Rao 2	- Land area: 29,758sqm - Product type: Townhouse	- Cao Rao 2, Nguyen Van Linh, Hai Phong - Distant from CBD: 5.5km
2A So Dau	- Land area: 10,973sqm - Product type: Townhouse	- 2A area, So Dau (next to Center of New Administrative Center), Hai Phong - Distant from CBD: 3.0km
Opera House	- Land area: 8,000sqm - Product type: apartment, townhouse	- 42 Le Dai Hanh, Hong Bang District, Hai Phong - CBD
199 To Hieu (Dai THTP)	- Land area: 2,921sqm - Product type: Townhouse, villa	- 199 To Hieu, Le Chan District, Hai Phong - Distant from CBD: 1.0km
Northern Cam River	- Land area: 880,669sqm	- Tan Duong and Duong Quan communes, Thanh Nguyen district, Hai Phong - Distant from CBD: 7.2km
22 Phan Boi Chau (VKS Phan Boi Chau)	- Land area: 1,194sqm - Product type: Townhouse, villa	- 22 Phan Boi Chau, Hong Bang district, Hai Phong - CBD

Table 5. Hoang Huy's compensation lands and potential projects

Source: Company data, Mirae Asset Daewoo Research

Table 6. Hoang Huy's ongoing deployment projects

Project	Details	Location
Golden Land	 - Land area: 2.4ha - Gross Floor Area: 141,000sqm - Product type: apartment, shopping mall, and office - Project progress: 1) completing 3 blocks with 700 apartments; 2) building 33-storey complex of commercial and apartment (expected to be launched in 2019) 	275 Nguyen Trai, Thanh Xuan district, Ha Noi
Pruska Town	- Land area: 20.68ha - Product type: apartment, and townhouse - No. of units: 2,500 - Ownership: affiliated companies - Expected to launch: 2019	An Dong, An Duong, Hai Phong
Hoang Huy Building – Nguyen Duc Canh	- Land area: 356sqm - No of floors: 9 - Product type: office - Project progress: on leasing	116 Nguyen Duc Canh, Le Chan District, Hai Phong
Hoang Huy Building – Ba Trieu	- Land area: 256sqm - No of floors: 8 - Product type: office - Project progress: on leasing	Ba Trieu, Hanoi
Source: Company data, M	1irae Asset Daewoo Research	

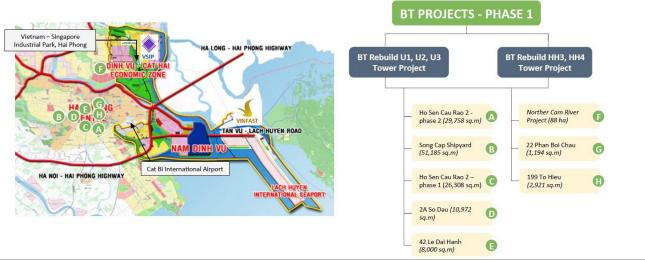
ce: Company data, Mirae Asset Daewoo Research

Table 7. Hoang Huy's compensation lands and potential projects

	Details				Deployment period			
Project name	Ownership	Site area (sqm)	Capex (USDmn)	Product type	2018	2019	2020	2021
Hoang Huy Riverside (Cam River)	100%	51,416	46.15	Townhouse, villa				
Hoang Huy Mall	100%	29,758	26.00	Shopping mall				
Ho Sen - Cau Rao 2	100%	26,309	25.50	Townhouse				
Opera House	100%	19,476	87.91	Apartment, townhouse				
2A So Dau	100%	10,972	7.69	Townhouse				
199 To Hieu	100%	2,921	6.59	Townhouse, villa				
Northern Cam River	100%	880,669	351.65	Un-known				
22 Phan Boi Chau	100%	1,194	10.99	Townhouse, villa				

Source: Company data, Mirae Asset Daewoo Research

Figure 4. Hoang Huy IFS's project map



Source: Company data, Mirae Asset Daewoo Research

Company background

1. History

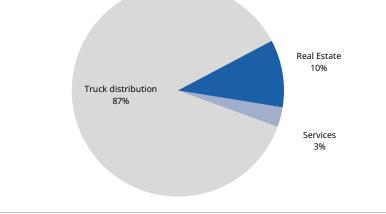
Hoang Huy Investment Financial Services Joint Stock Company (TCH VN) was established in October 1995 under its former name of Hoang Huy Trading Company Limited. Hoang Huy's main businesses were manufacturing, trading and assembling of motorbikes and cars from 0.5 to 25 tons, import and export of passenger cars and specialized vehicles, financial and real estate investment.

Foster the vision of becoming a leading group in Vietnam, after more than 20 operating years, Hoang Huy JSC has become the sole agent, importer of International trucks and tractor-trailers of Navistar Inc. (US) in Vietnam. In 2017, Hoang Huy JSC and Navistar Inc. signed the Memorandum of Understanding (MoU) worth USD1.8bn on business co-operation in the next 10 years. Also in 2017, Hoang Huy JSC was ranked as one of the 500 largest companies in Vietnam and was included in the MSCI Frontier Markets Small-Cap Indexes. These factors proof the potential and growth of Hoang Huy SJC are their sustainable competences.

Table 8. Hoang Huy IFS's key milestones

Date	Event
October, 1995	Hoang Huy Trading Company Ltd. was established.
25 December, 2007	Transformed to Hoang Huy Investment Financial Services JSC with a registered capital of VND1.2tr.
28 January, 2008	Granted license of truck manufacture and assembly. Since 2008, TCH has made significant investment in truck assembly line and car showroom / exhibition on an area of 45,703 square meters at Km 9, Road 5, Nam Son, An Duong, Hai Phong.
2015	Signed the Distribution agent agreement of genuine truck branded International with Navistar, United States.
April 2016	Increased the charter capital to approximately VND3.3tr
26 May, 2016	Approved to be a public company by the State Securities Commission
05 October, 2016	Listed on HCM City Stock Exchange (HSX) with the stock ticker of TCH
16 May, 2017	Increased the charter capital to VND3.63tr
16 May, 2017	To be included in the MSCI Frontier Markets Small-Cap Indexes
Source: Company data,	Mirae Asset Daewoo Research

Figure 5. Hoang Huy's revenue structure in 2017



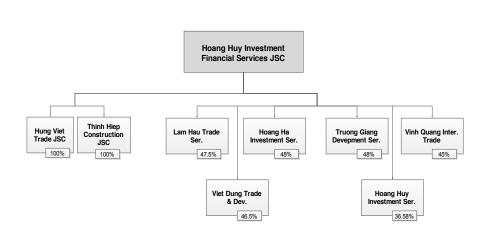
Source: Company data, Mirae Asset Daewoo Research

2. Shareholder structure and company governance

The ownership structure of Hoang Huy IFS is dominated by local individuals, institutions; especially by their own management mechanism. The proportion of foreign ownership was merely 4.2%, and Chairman Mr. Do Huu Ha owned 42.77% stake in Hoang Huy IFS, citied data by March 29, 2018. There is not any information concerning either their restructure of ownership in the near future.

Hoang Huy SJC has two subsidiaries; Hung Viet JSC, and Thinh Hiep JSC; specialize in the real estate industry. Hoang Huy SJC has invested and owned 36-48% their six affiliated companies in Hai Phong City.

Figure 6. Hoang Huy IFS governance structure



Source: Company data, Mirae Asset Daewoo Research

Disclosures

As of the publication date, Mirae Asset Daewoo and/or its affiliates do not have any special interest with the subject company and do not own 1% or more of the subject company's shares outstanding.

Analyst Certification

The research analysts who prepared this report (the "Analysts") are subject to Vietnamese securities regulations. They are neither registered as research analysts in any other jurisdiction nor subject to the laws and regulations thereof. Opinions expressed in this publication about the subject securities and companies accurately reflect the personal views of the Analysts primarily responsible for this report. Mirae Asset Daewoo Co., Ltd. ("Mirae Asset Daewoo") policy prohibits its Analysts and members of their households from owning securities of any company in the Analyst's area of coverage, and the Analysts do not serve as an officer, director or advisory board member of the subject companies. Except as otherwise specified herein, the Analysts have not received any compensation or any other benefits from the subject companies in the past 12 months and have not been promised the same in connection with this report. No part of the compensation of the Analysts was, is, or will be directly or indirectly related to the specific recommendations or views contained in this report but, like all employees of Mirae Asset Daewoo, the Analysts receive compensation that is determined by overall firm profitability, which includes revenues from, among other business units, the institutional equities, investment banking, proprietary trading and private client division. At the time of publication of this report, the Analysts do not know or have reason to know of any actual, material conflict of interest of the Analyst or Mirae Asset Daewoo except as otherwise stated herein.

Disclaimers

This report is published by Mirae Asset Daewoo, a broker-dealer registered in the Socialist Republic of Vietnam and a member of the Vietnam Exchange. Information and opinions contained herein have been compiled in good faith and from sources believed to be reliable, but such information has not been independently verified and Mirae Asset Daewoo makes no guarantee, representation or warranty, express or implied, as to the fairness, accuracy, completeness or correctness of the information and opinions contained herein or of any translation into English from the Vietnamese language. In case of an English translation of a report prepared in the Vietnamese language, the original Vietnamese language report may have been made available to investors in advance of this report.

The intended recipients of this report are sophisticated institutional investors who have substantial knowledge of the local business environment, its common practices, laws and accounting principles and no person whose receipt or use of this report would violate any laws and regulations or subject Mirae Asset Daewoo and its affiliates to registration or licensing requirements in any jurisdiction shall receive or make any use hereof.

This report is for general information purposes only and it is not and shall not be construed as an offer or a solicitation of an offer to effect transactions in any securities or other financial instruments. The report does not constitute investment advice to any person and such person shall not be treated as a client of Mirae Asset Daewoo by virtue of receiving this report. This report does not take into account the particular investment objectives, financial situations, or needs of individual clients. The report is not to be relied upon in substitution for the exercise of independent judgment. Information and opinions contained herein are as of the date hereof and are subject to change without notice. The price and value of the investments referred to in this report and the income from them may depreciate or appreciate, and investors may incur losses on investments. Past performance is not a guide to future performance. Future returns are not guaranteed, and a loss of original capital may occur. Mirae Asset Daewoo, its affiliates and their directors, officers, employees and agents do not accept any liability for any loss arising out of the use hereof.

Mirae Asset Daewoo may have issued other reports that are inconsistent with, and reach different conclusions from, the opinions presented in this report. The reports may reflect different assumptions, views and analytical methods of the analysts who prepared them. Mirae Asset Daewoo may make investment decisions that are inconsistent with the opinions and views expressed in this research report. Mirae Asset Daewoo, its affiliates and their directors, officers, employees and agents may have long or short positions in any of the subject securities at any time and may make a purchase or sale, or offer to make a purchase or sale, of any such securities or other financial instruments from time to time in the open market or otherwise, in each case either as principals or agents. Mirae Asset Daewoo and its affiliates may have had, or may be expecting to enter into, business relationships with the subject companies to provide investment banking, market-making or other financial services as are permitted under applicable laws and regulations.

No part of this document may be copied or reproduced in any manner or form or redistributed or published, in whole or in part, without the prior written consent of Mirae Asset Daewoo.

Distribution

<u>United Kingdom</u>: This report is being distributed by Mirae Asset Securities (UK) Ltd. in the United Kingdom only to (i) investment professionals falling within Article 19(5) of the Financial Services and Markets Act 2000 (Financial Promotion) Order 2005 (the "Order"), and (ii) high net worth companies and other persons to whom it may lawfully be communicated, falling within Article 49(2)(A) to (E) of the Order (all such persons together being referred to as "Relevant Persons"). This report is directed only at Relevant Persons. Any person who is not a Relevant Person should not act or rely on this report or any of its contents.

<u>United States</u>: This report is distributed in the U.S. by Mirae Asset Securities (USA) Inc., a member of FINRA/SIPC, and is only intended for major institutional investors as defined in Rule 15a-6(b)(4) under the U.S. Securities Exchange Act of 1934. All U.S. persons that receive this document by their acceptance thereof represent and warrant that they are a major institutional investor and have not received this report under any express or implied understanding that they will direct commission income to Mirae Asset Daewoo or its affiliates. Any U.S. recipient of this document wishing to effect a transaction in any securities discussed herein should contact and place orders with Mirae Asset Securities (USA) Inc., which accepts responsibility for the contents of this report in the U.S. The securities described in this report may not have been registered under the U.S. Securities Act of 1933, as amended, and, in such case, may not be offered or sold in the U.S. or to U.S. persons absent registration or an applicable exemption from the registration requirements.

<u>Hong Kong</u>: This document has been approved for distribution in Hong Kong by Mirae Asset Securities (HK) Ltd., which is regulated by the Hong Kong Securities and Futures Commission. The contents of this report have not been reviewed by any regulatory authority in Hong Kong. This report is for distribution only to professional investors within the meaning of Part I of Schedule 1 to the Securities and Futures Ordinance of Hong Kong (Cap. 571, Laws of Hong Kong) and any rules made thereunder and may not be redistributed in whole or in part in Hong Kong to any person.

<u>All Other Jurisdictions</u>: Customers in all other countries who wish to effect a transaction in any securities referenced in this report should contact Mirae Asset Daewoo or its affiliates only if distribution to or use by such customer of this report would not violate applicable laws and regulations and not subject Mirae Asset Daewoo and its affiliates to any registration or licensing requirement within such jurisdiction.

Mirae Asset Daewoo International Network

Mirae Asset Daewoo Co., Ltd. (Seoul) Global Equity Sales Team Mirae Asset Center 1 Building 26 Eulji-ro 5-gil, Jung-gu, Seoul 04539 Korea

Tel: 82-2-3774-2124

Mirae Asset Securities (USA) Inc. 810 Seventh Avenue, 37th Floor New York, NY 10019 USA

Tel: 1-212-407-1000

PT. Mirae Asset Sekuritas Indonesia

Equity Tower Building Lt. 50 Sudirman Central Business District Jl. Jend. Sudirman, Kav. 52-53 Jakarta Selatan 12190 Indonesia Tel: 62-21-515-3281

Mirae Asset Securities Mongolia UTsK LLC

#406, Blue Sky Tower, Peace Avenue 17 1 Khoroo, Sukhbaatar District Ulaanbaatar 14240 Mongolia

Tel: 976-7011-0806

Shanghai Representative Office 38T31, 38F, Shanghai World Financial Center 100 Century Avenue, Pudong New Area

Tel: 86-21-5013-6392

Shanghai 200120

China

Mirae Asset Securities (HK) Ltd.

Suites 1109-1114, 11th Floor Two International Finance Centre 8 Finance Street, Central Hong Kong China Tel: 852-2845-6332

Mirae Asset Wealth Management (USA) Inc. 555 S. Flower Street, Suite 4410, Los Angeles, California 90071 USA

Tel: 1-213-262-3807

Mirae Asset Securities (Singapore) Pte. Ltd. 6 Battery Road, #11-01 Singapore 049909 Republic of Singapore

Tel: 65-6671-9845

Mirae Asset Investment Advisory (Beijing) Co., Ltd

2401B, 24th Floor, East Tower, Twin Towers B12 Jianguomenwai Avenue, Chaoyang District Beijing 100022 China

Tel: 86-10-6567-9699

Ho Chi Minh Representative Office

7F, Saigon Royal Building 91 Pasteur St. District 1, Ben Nghe Ward, Ho Chi Minh City Vietnam

Tel: 84-8-3910-7715

Mirae Asset Securities (UK) Ltd.

41st Floor, Tower 42 25 Old Broad Street, London EC2N 1HQ United Kingdom

Tel: 44-20-7982-8000

Mirae Asset Wealth Management (Brazil) CCTVM Rua Funchal, 418, 18th Floor, E-Tower Building Vila Olimpia Sao Paulo - SP 04551-060 Brasil Tel: 55-11-2789-2100

Mirae Asset Securities (Vietnam) LLC

7F, Saigon Royal Building 91 Pasteur St. District 1, Ben Nghe Ward, Ho Chi Minh City Vietnam

Tel: 84-8-3911-0633 (ext.110)

Beijing Representative Office

2401A, 24th Floor, East Tower, Twin Towers B12 Jianguomenwai Avenue, Chaoyang District Beijing 100022 China

Tel: 86-10-6567-9699 (ext. 3300)